

DEFIANT<sup>\*</sup> FLEXBURN<sup>\*</sup> AND ENCORE<sup>\*</sup> FLEXBURN<sup>\*</sup> WOOD BURNING STOVES ONE STOVE. TWO WAYS TO BURN. UNLIMITED POSSIBILITIES.



## EFFICIENT — NO MATTER HOW You choose to use them.

We believe that a wood burning stove should be as efficient as it is innovative. That's why we developed FlexBurn<sup>®</sup> technology — a Vermont Castings exclusive. Defiant<sup>®</sup> FlexBurn<sup>®</sup> and Encore<sup>®</sup> FlexBurn<sup>®</sup> stoves allow you to choose the burn method that's best for your lifestyle needs without having to choose between stoves. These stoves are among the most efficient on the market, even when burned in non-catalytic mode.

merica's Greenest Stoves



Encore<sup>®</sup> shown in Majolica Brown Top Right: Defiant<sup>®</sup> shown in Enamel Biscuit with transition doors Cover: Encore<sup>®</sup> shown in Twilight Blue with transitional doors **WHAT IS FLEXBURN'?** FlexBurn<sup>®</sup> allows you to switch between catalytic or non-catalytic burning methods. Whether you need an efficient catalytic primary heating source, or a low-maintenance non-catalytic solution for supplementary heat or ambience — you can choose what's best for your home and your life.

**FLEXIBLE EFFICIENCY** Defiant<sup>®</sup> FlexBurn<sup>®</sup> and Encore<sup>®</sup> FlexBurn<sup>®</sup> stoves pair higher efficiency with a more eco-friendly burn, reducing particles for cleaner, more cost-effective heat. In fact, no wood stove manufacturer can match Vermont Castings' history of consistently exceeding the EPA's standards for emissions. Plus these stoves achieve a longer, more even heat output — all of which reduces wood-burning costs by up to 30%.

## THE VERMONT CASTINGS

**DIFFERENCE** Designed with meticulous attention to detail, built to Vermont Castings' highest standards and backed by over 35 years of tradition — each Defiant<sup>®</sup> FlexBurn<sup>®</sup> and Encore<sup>®</sup> FlexBurn<sup>®</sup> wood burning stove is the definition of craftsmanship.

Made in our eco-friendly foundry in the heart of Vermont, our stoves embody strength, durability and reliability all while using green manufacturing processes and recycled materials.





LIMITED LIFETIME WARRANTY

**GUARANTEED TO LAST** We pride ourselves on strict engineering guidelines and rigid quality assurance testing so we can offer the most comprehensive warranty in the industry. Each Defiant<sup>®</sup> FlexBurn<sup>®</sup> and Encore<sup>®</sup> FlexBurn<sup>®</sup> stove is backed by a Limited Lifetime Warranty on all castings, combustion systems and even the door glass.



# THE FINEST COMPOSITION

Defiant<sup>®</sup> FlexBurn<sup>®</sup> and Encore<sup>®</sup> FlexBurn<sup>®</sup> stoves offer exclusive, industry-leading features that make heating your home perfectly simple.

#### EFFICIENT DESIGN INDUSTRY LEADER

The top load design of these stoves makes them easier to fill to nearly 100% of their capacity — leading to longer burn times and greater heat output. Plus you won't have to fill them as often. The top load design is also safer, virtually eliminating the escape of hot embers while loading.

### EASY-TO-CLEAN VERMONT CASTING EXCLUSIVE

Our FlexBurn® design gives you easy-access to the catalyst system for easy cleaning and maintenance. And because our system burns so clean, our catalysts outlast other brands — providing years of reliable, clean and efficient heat.

### HEAT AT YOUR FINGERTIPS BENEFITS OF THERMOSTATIC CONTROL

These stoves give you the power of thermostatic control. Prevent over-fire and get longer, more even burn times by controlling the heat being generated. By simply adjusting the thermostatic air, you can use less wood and achieve a more comfortable room temperature.

### STYLE FOR ALL SEASONS NEW COLOR AND DOOR DESIGNS

Vermont Castings stoves are designed to last a lifetime. Now they can suit any space too. A new Transition Style door model offers cleaner lines and a wider view to add a contemporary feel to a classic design. The new Twilight single pass enamel color suggests a hint of blue underneath a vintage Black, adding dimension and lift to a universally appealing color.

## ACCESSORIES THAT FIT YOUR HOME AND LIFESTYLE AUTHENTIC ADDITIONS

From Warming Shelves to the Stove-Top Steamer and Child-Guard Screen, we have the finest accessories to choose from to make your FlexBurn<sup>®</sup> stove work for you. Visit vermontcastings.com for our full selection of Defiant<sup>®</sup> FlexBurn<sup>®</sup> and Encore<sup>®</sup> FlexBurn<sup>®</sup> accessories.







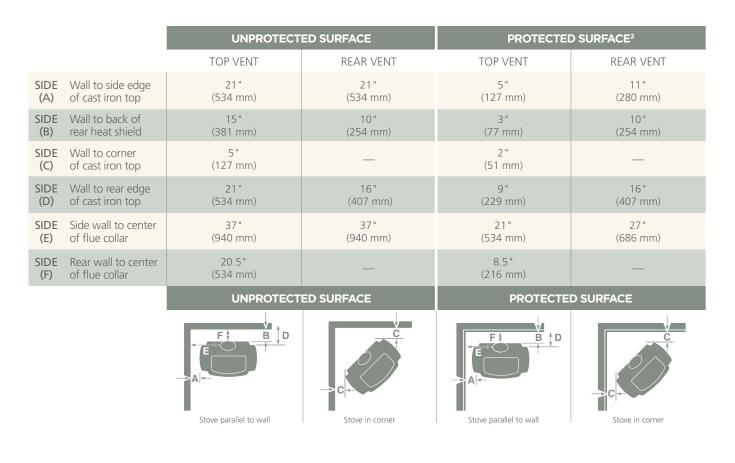




# $DEFIANT^{\circ}\,FLEXBURN^{\circ}$ wood burning stove

**CLEARANCE CHART FOR 6" AND 8" CONNECTIONS ONLY** 

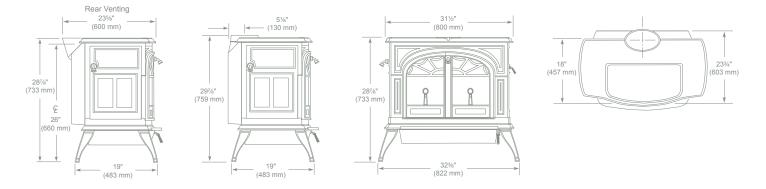
Single or Double Wall Pipe<sup>1</sup>



Using listed double wall oval to 6" or 8" round connector; all installations require supplied rear heat shield, flue collar shield and bottom heat shield.
Must use connector pipe heat shield and it must extend 36" (914 mm) above flue collar.

PLEASE NOTE: These instructions are not intended for installation purposes. Please refer to the product manual for complete installation details.

## **PRODUCT DIMENSIONS**



## $ENCORE^{\circ}\ FLEXBURN^{\circ}$ wood burning stove

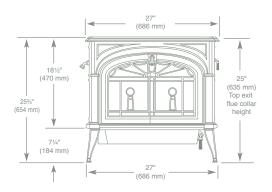
**CLEARANCE CHART FOR 6" CONNECTIONS ONLY<sup>1</sup>** 

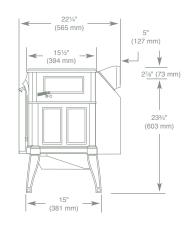
		UNPROTECTED SURFACE			PROTECTED SURFACE <sup>2</sup>		
		TOP VENT		REAR VENT	TOP VENT		REAR VENT
		Single wall	Double wall		Single wall	Double wall	
SIDE (A)	Wall to side edge of cast iron top	19" (483 mm)	18" (458 mm)	22" (559 mm)	6" (153 mm)	_	11 " (280 mm)
SIDE (B)	Wall to back of rear heat shield	15" (381 mm)	7" (178 mm)	12" (305 mm)	6" (153 mm)	—	12 " (305 mm)
SIDE (C)	Wall to corner of cast iron top	16" (407 mm)	12" (305 mm)	_	12" (305 mm)	5" (127 mm)	_
SIDE (D)	Wall to rear edge of cast iron top	22 " (559 mm)	14" (356 mm)	19" (483 mm)	13" (254 mm)	_	19" (483 mm)
SIDE (E)	Side wall to center of flue collar	32.5" (826 mm)	31.5" (801 mm)	35.5" (902 mm)	18.5" (470 mm)	_	24.5 " (623 mm)
SIDE (F)	Rear wall to center of flue collar	18.25" (464 mm)	10.25" (261 mm)	—	9.25" (235 mm)	_	—
		UNP		ACE	PR	OTECTED SURFA	ACE
		A Stove parallel to	wall S	c of the second	A Stove parallel to		C Stove in corner

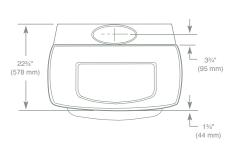
Using listed double wall oval to 6" round connector; all installations require supplied rear heat shield, flue collar shield and bottom heat shield.
Must use connector pipe heat shield and it must extend 36" (914 mm) above flue collar.

PLEASE NOTE: These instructions are not intended for installation purposes. Please refer to the product manual for complete installation details.

## **PRODUCT DIMENSIONS**







## AVAILABLE IN TWO DIFFERENT SIZES

HEATING CAPACITY FIREBOX CAPACITY EFFICIENCY	2,400 75,000 Accommoda Up to 75 I	f Continuous Heat sq. ft. D BTUs tes 24 " Logs lbs of Fuel	Up to 12 Hours of Continuous Heat 1,800 sq. ft. 65,000 BTUs Accommodates 22" Logs		
CAPACITY FIREBOX CAPACITY	75,000 Accommoda Up to 75 l	D BTUs tes 24 " Logs	65,000 BTUs		
FIREBOX CAPACITY	Accommoda Up to 75 I	tes 24" Logs	· · ·		
CAPACITY	Up to 75 l	~	Accommodates 22 " Logs		
CAPACITY		lbs of Fuel	Accommodates 22 " Logs		
	3.2 c		Up to 50 lbs of Fuel		
EFFICIENCY		:u. ft.	2.3 cu. ft.		
EFFICIENCY	CAT Mode: 84	1% at 1.1 g/hr	CAT Mode: 86% at 1.2 g/hr		
	Non-CAT Mode:	76% at 2.3 g/hr	Non-CAT Mode: 78% at 1.5 g/hr		
	Exclusive CAT and	Non-CAT Combo	Exclusive CAT and Non-CAT Combo		
	Exclusive Therm	nostatic Control	Exclusive Thermostatic Control		
ADDITIONAL	Gasket	Sealing	Gasket Sealing		
FEATURES	Exclusive Smooth Glide	e Door Latching System	Exclusive Smooth Glide Door Latching System		
	Limited Lifetime Warranty		Limited Lifetime Warranty		
	Top or Rear Exit		Top or Rear Exit		
	Reduced Clearance Required		Reduced Clearance Required		
	8" Oval Reversible Flue Collar		6" Flue Collar		
INSTALLATION	Leg Levelers		Leg Levelers		
	Weight:		Weight: 471 lbs		
	32¾"W x 28½"H x 23¾"D		27"W x 25 <sup>3</sup> /4"H x 22 <sup>3</sup> /4"D		
	Blov	wer	Blower		
AVAILABLE	Warmir	ng Shelf	Warming Shelf		
ACCESSORIES	Outdoor Venting Kit		Outdoor Venting Kit		
AVAILABLE COLORS		ENAMEL BORDEAUX	A BROWN		
VERMO	NT	YO	UR VERMONT CASTINGS DEALER:		
THE ART OF WARMING					

vermontcastings.com



**OMNI CERTIFIED** OMNI's product testing programs are accredited by national and international accreditation bodies, including the American National Standards Institute (ANSI), the Standards Council of Canada (SCC), the International Accreditation Service, Inc. (IAS), and the U.S. Environmental Protection Agency (EPA).





To avoid personal injury or property damage, the product described by this brochure must be installed, operated and maintained in strict compliance with the instructions packaged with the product and all applicable building or fire codes. Contact local building or fire officials about restrictions and installation inspection requirements. All photographs and drawings on this brochure are for illustrative purposes only and are not intended for, nor should they be used as a substitute for the instructions packaged with the unit. Appearance and specifications of the product are subject to change without notice. ©2014 Vermont Castings